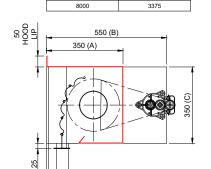
OVERALL WIDTH (D)

CD15.5R

FLAMESHIELD FS120 JM HEAD BOX SIZE A: 350 x 350mm MOTOR ENDPLATE A: 550 x 350mm

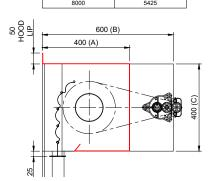
OVERALL HEIGHT (E)

OVERALL WIDTH (D)

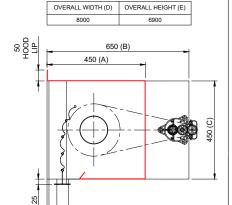


FLAMESHIELD FS120 JM HEAD BOX SIZE B: 400 x 400mm MOTOR ENDPLATE B: 600 x 400mm

OVERALL HEIGHT (E)



FLAMESHIELD FS120 JM HEAD BOX SIZE B: 450 x 450mm MOTOR ENDPLATE B: 650 x 450mm



- A x C = NON-MOTOR END PLATE
- B x C = MOTOR END PLATE
- * FIRE SHUTTER SIZES ARE GOVERNED BY THE STRUCTURE AND FIRE RATING REQUIRED

FLAMESHIELD FS120 JM TUBE MOTOR FIRE SHUTTER HEADBOX CONFIGURATION - SECTIONS

- * RED SECTION DENOTES FULL WIDTH HOOD MUST BE ACCESSIBLE FOR REPAIR AND MAINTENANCE PURPOSES * ADDITIONAL SIZES AVAILABLE ON REQUEST SUBJECT TO CERTIFICATION

Drawing Title: FLAMESHIELD FS120 JM FIRE SHUTTER	Drawn By: DD	A1S(S)	A1 Shutters Limited Jackson Works Raikes Lane Industrial Estate Bolton BL3 2NH Telephone 01204 383839
	Date: 05-12-2023		
	Checked By: CE		
	Date: 05-12-2023		
All dimensions in millimetres - DO NOT SCALE	Drawing No: CD15.5R_01		

