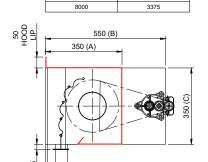
FLAMESHIELD FS120 JM TUBE MOTOR FIRE SHUTTER HEADBOX CONFIGURATION - SECTIONS

CD15.5F

FLAMESHIELD FS120 JM HEAD BOX SIZE A: 350 x 350mm MOTOR ENDPLATE A: 550 x 350mm

OVERALL HEIGHT (E)

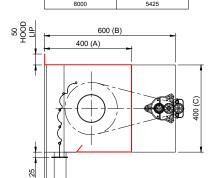
OVERALL WIDTH (D)



FLAMESHIELD FS120 JM HEAD BOX SIZE B: 400 x 400mm MOTOR ENDPLATE B: 600 x 400mm

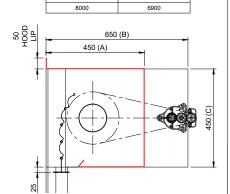
OVERALL WIDTH (D)

OVERALL HEIGHT (E)



FLAMESHIELD FS120 JM HEAD BOX SIZE B: 450 x 450mm MOTOR ENDPLATE B: 650 x 450mm

OVERALL WIDTH (D) OVERALL HEIGHT (E)



- A x C = NON-MOTOR END PLATE
- B x C = MOTOR END PLATE
- * FIRE SHUTTER SIZES ARE GOVERNED BY THE STRUCTURE AND FIRE RATING REQUIRED
- * RED SECTION DENOTES FULL WIDTH HOOD MUST BE ACCESSIBLE FOR REPAIR AND MAINTENANCE PURPOSES * ADDITIONAL SIZES AVAILABLE ON REQUEST SUBJECT TO CERTIFICATION

A	A1 Shutters Limited
A 10.M	Jackson Works
	Raikes Lane Industrial Estate
VI O O	Bolton BL3 2NH
ROUP	Telephone 01204 383839
	S R O U P

